

Date: September 3, 2024

BSE Limited

Floor 25, P J Towers, Dalal Street, Mumbai – 400 001

Scrip Code: 533096

National Stock Exchange of India Limited

Exchange Plaza, Bandra Kurla Complex, Bandra (E), Mumbai – 400 051

Scrip Code: ADANIPOWER

Dear Sirs,

Sub.: Investor presentation for interaction with investors on September 4, 2024

Ref: Our intimation dt. August 30, 2024 w.r.t. interaction with Investors / Analysts pursuant to Regulation 30 of the SEBI (Listing Obligations and Disclosure Requirements) Regulations, 2015

In furtherance to our above-referred intimation, the updated investor presentation of Adani Power Limited, which will be presented during the interaction with investors scheduled on September 4, 2024 is attached herewith and also being uploaded on the website of our Company (www.adanipower.com).

Kindly take our disclosure referred above on your record.

For Adani Power Limited

Deepak S Pandya Company Secretary Mem. No.: F5002



Disclaimer



Certain statements made in this presentation may not be based on historical information or facts and may be "forward-looking statements," including those relating to general business plans and strategy of Adani Power Limited ("APL") and its subsidiaries, associates, and joint ventures (combine together "Adani Thermal Power Group" or "The Group") their future outlook and growth prospects, and future developments in their businesses and their competitive and regulatory environment, and statements which contain words or phrases such as 'will', 'expected to', etc., or similar expressions or variations of such expressions. Actual results may differ materially from these forward-looking statements due to a number of factors, including future changes or developments in their business, their competitive environment, their ability to implement their strategies and initiatives and respond to technological changes and political, economic, regulatory and social conditions in the country the business is. This presentation does not constitute a prospectus, offering circular or offering memorandum or an offer, or a solicitation of any offer, to purchase or sell any shares and should not be considered as a recommendation that any investor should subscribe for or purchase any of The Group's shares. Neither this presentation nor any other documentation or information (or any part thereof) delivered or supplied under or in relation to the shares shall be deemed to constitute an offer of or an invitation by or on behalf of The Group.

The Group, as such, makes no representation or warranty, express or implied, as to, and does not accept any responsibility or liability with respect to, the fairness, accuracy, completeness or correctness of any information or opinions contained herein. The information contained in this presentation, unless otherwise specified is only current as of the date of this presentation.

The Group assumes no responsibility to publicly amend, modify or revise any forward-looking statements, on the basis of any subsequent development, information or events, or otherwise. Unless otherwise stated in this document, the information contained herein is based on management information and estimates. The information contained herein is subject to change without notice and past performance is not indicative of future results. The Group may alter, modify or otherwise change in any manner the content of this presentation, without obligation to notify any person of such revision or changes. No person is authorized to give any information or to make any representation not contained in and not consistent with this presentation and, if given or made, such information or representation must not be relied upon as having been authorized by or on behalf of The Group.

This presentation does not constitute an offer or invitation to purchase or subscribe for any securities in any jurisdiction, including the United States. No part of it's should form the basis of or be relied upon in connection with any investment decision or any contract or commitment to purchase or subscribe for any securities. None of our securities may be offered or sold in the United States, without registration under the U.S. Securities Act of 1933, as amended, or pursuant to an exemption from registration therefrom.





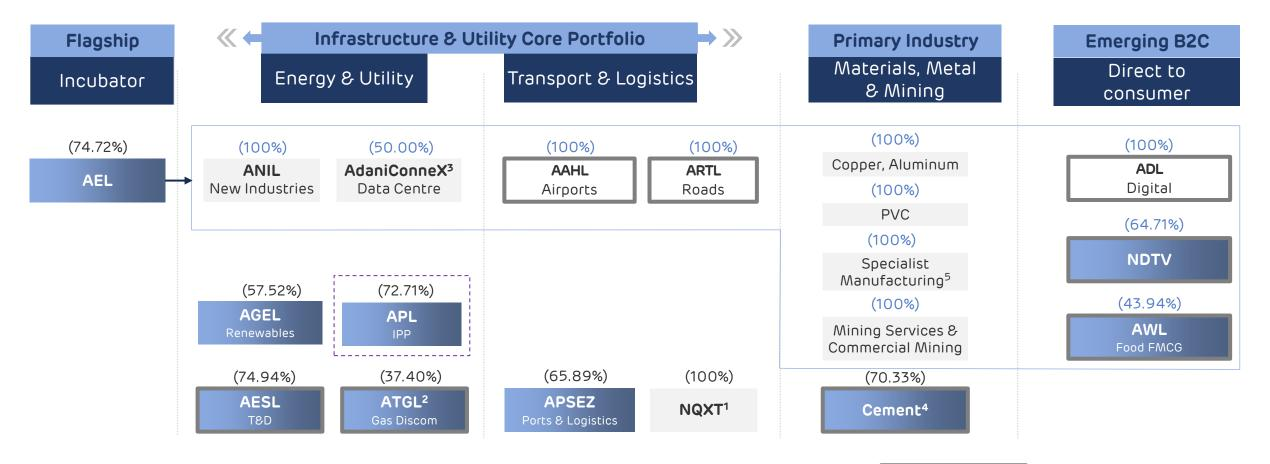
1	About Adani Portfolio
2	About Adani Power Limited (APL)
3	APL: Strategic Advantages
4	APL: Performance Highlights
5	APL: ESG Practice
6	APL: Investment Case
	Appendix

About Adani Portfolio





adani



(%): Adani Family equity stake in Adani Portfolio companies (%): AEL equity stake in its subsidiaries

Listed cos

Direct Consumer

A multi-decade story of high growth centered around infrastructure & utility core

1. NQXT: North Queensland Export Terminal | 2. ATGL: Adani Total Gas Ltd, JV with Total Energies | 3. Data center, JV with EdgeConnex, | 4. Adani Cement includes 70.33% stake in Ambuja Cements as on 30th June, 2024 which in turn owns 50.05% in ACC Limited. Adani directly owns 6.64% stake in ACC Limited. Ambuja Cements Ltd. holds 58.08% stake in Sanghi Industries Ltd.| 5. Includes the manufacturing of Defense and Aerospace Equipment | AEL: Adani Enterprises Limited; APSEZ: Adani Ports and Special Economic Zone Limited; AESL: Adani Energy Solutions Limited; T&D: Transmission & Distribution; APL: Adani Power Limited; AGEL: Adani Green Energy Limited; AAHL: Adani Adani Adani Roads Transport Limited; ANIL: Adani New Industries Limited; AWL: Adani Wilmar Limited; ADL: Adani Digital Limited; IPP: Independent Power Producer | NDTV: New Delhi Television Ltd | PVC: Polyvinyl Chloride I Promoters holding are as on 30th June, 2024.

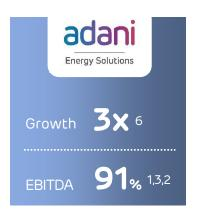
Adani Portfolio: Decades long track record of industry best growth with national footprint



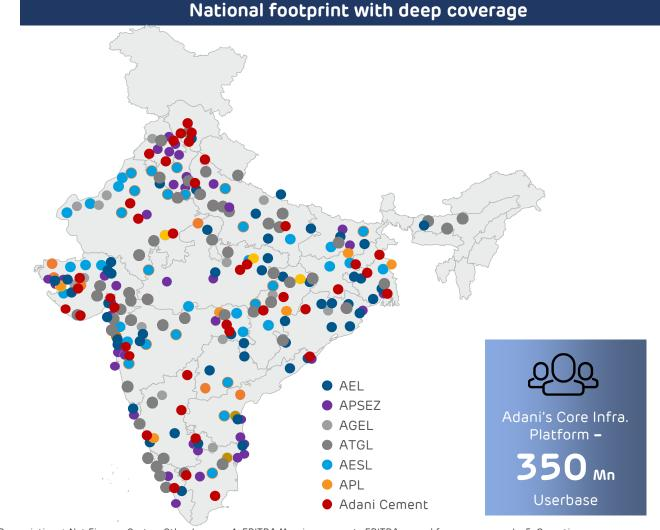
Secular growth with world leading efficiency

adani T			
Ports and Logistics			
Growth	3x 6		
EBITDA	71 % 1,2		

adani Renewables				
Growth	4x 6			
EBITDA	92 % 1,4			







Note: 1. Data for FY24; 2. Margin for Indian ports business only I Excludes forex gains/losses; 3. EBITDA: PBT + Depreciation + Net Finance Costs – Other Income; 4. EBITDA Margin represents EBITDA earned from power supply 5. Operating EBITDA margin of transmission business only, does not include distribution business I 6. Growth pertains to expansion and development aligned with market growth. Growth of respective Adam portfolio company vs. Industry growth is as follows: APSEZ's cargo volume surged from 113 MMT to 408 MMT (14%) between 2014 and 2024, outpacing the industry's growth from 972 MMT to 1539 MMT (5%). AGEL's operational capacity expanded from 0.3 GW to 10.9 GW (57%) between 2016 and 2024, surpassing the industry's growth from 46 GW to 143.6 GW (15%). AESL's transmission length increased from 6,950 ckm to 20,509 ckm (14%) between 2016 and 2024, surpassing the industry's growth from 3,41,551 ckm to 4,85,544 ckm (4%). ATGL expanded its geographical areas from 6 to 52 (27%) between 2015 and 2024, outperforming the industry's growth from 62 to 307 (19%). PBT: Profit before tax I ATGL:Adam Total Gas Limited I AEL: Adam Enterprises Limited I APSEZ: Adam Ports and Special Economic Zone Limited I AESL: Adam Enterprises Limited I AGEL: Adam Green Energy Limited I Growth represents the comparison with respective industry segment. Industry source: APSEZ (domestic cargo volume): https://shipmin.gov.in/division/transport-research I Renewable (operational capacity): Installed Capacity Report - Central Electricity Authority (cea.nic.in) I AESL (ckms): National Power Portal (npp.gov.in) I ATGL (GAs): Brochure petroleum.cdr (pngrb.gov.in) | ckms: circuit kilometers | GA: Geographical Areas

Adani: Repeatable, robust & proven transformative model of investment



DEVELOPMENT

Adani Infra (India) Limited (AIIL)

Origination

- Analysis & market intelligence
- Viability analysis

Site Development

- Site acquisition
- Concessions & regulatory agreements

Construction

- Engineering & design
- Sourcing & quality

OPERATIONS

Operations (AIMSL)

Operation

- Life cycle O&M planning
- Asset Management plan

CONSUMERS

New C.E.O. Consumer | Employees | Other Stakeholders

Inspired Purpose & Value Creation

- Delivering exceptional products & services for elevated engagement
- Differentiated and many P&Ls



India's Largest Commercial Port (at Mundra)

Strategic value



Longest Private HVDC Line in Asia (Mundra - Mohindergarh)

Investment Case

Development

Renewable Cluster (at Khavda)

Framework

Growth Capital - Platform

Infrastructure Financing







Operation Center



CAPITAL MANAGEMENT

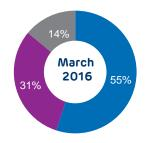
ACTIVITY

ERFORMANCE

Policy, Strategy & Risk

Mapping

Duration Risk Matching Risk Management - Rate & Currency Governance & Assurance **Diversified Source of Capital**







Global Int. Banks

Capex LC

ENABLER

Continued Focus &

- **Human Capital** Development
- Leadership Development Initiatives
- Investment in Human Capital

Al enabled Digital Transformation

- Power Utility Business ENOC
- · City Gas Distribution SOUL
- Transportation Business AOCC

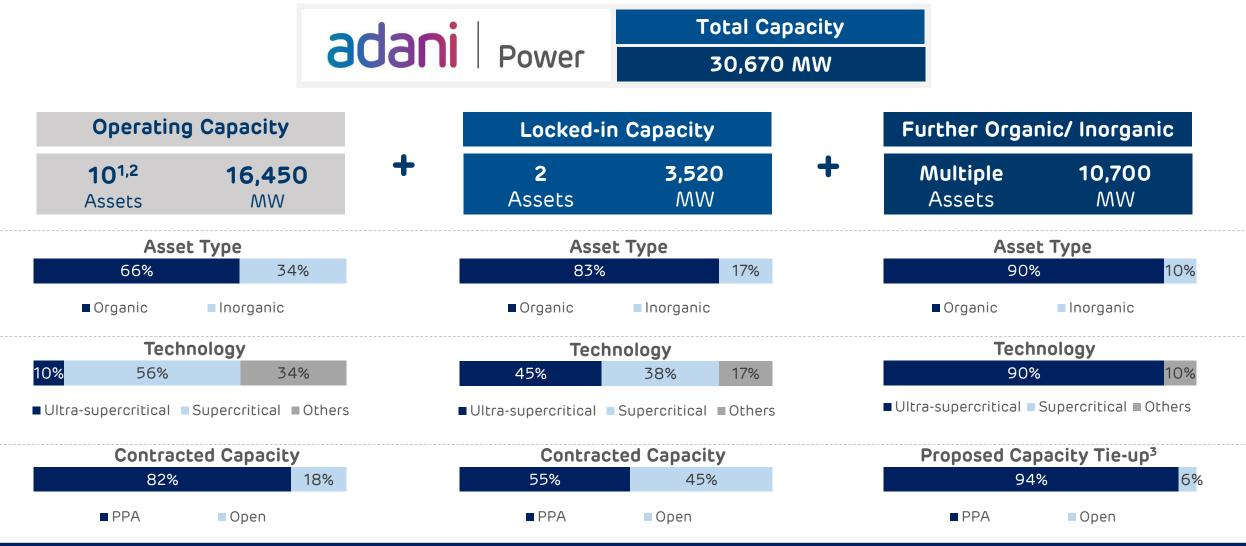
Framework

2

About Adani Power Limited (APL)



APL: Sector leader poised to capture thermal power growth potential

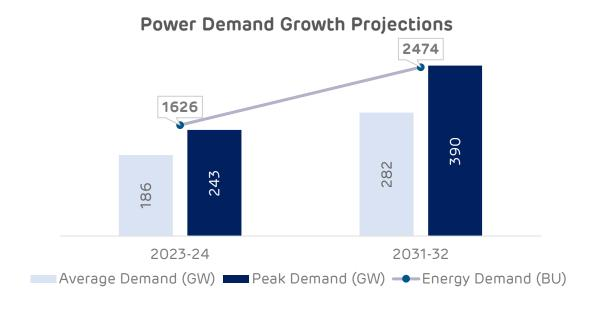


Strong portfolio of operating assets, locked-in capacity and further growth opportunities

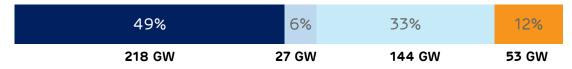
^{1.} Includes 40 MWp solar power plant at Bitta, Kutch, Gujarat as part of inorganic capacity; 2. Includes 1200 MW power plant of Moxie Power Generation Ltd., in which 49% stake is held by Adani Power Ltd.; 3. Assumed capacity tie-up for growth opportunities



APL: 80 GW additional coal-based base load capacity required to meet rising demand



Generation Capacity Mix (31st March 2024: 442 GW)



Generation Capacity Mix (31st March 2032: 930 GW*)



- Coal-based capacity critical for base load power to integrate 500+ GW renewable power by 2030
- Focus on Ultra-supercritical / Supercritical technologies to reduce emissions intensity (tCO2e/MWh)
- 80 GW Additional coal-based capacity addition by FY 2031-32 to address accelerated growth in power demand of which, 49 GW opportunity is untapped currently
- **11.2 GW** Adani power's identified development pipeline

Thermal Capacity	80 GW	Ongoing projects:	31 GW
Addition Required		Untapped potential:	49 GW
Adani Power	11.2 GW	Ongoing project:	1.6 GW
Organic Pipeline		New orders placed:	9.6 GW

APL: Assuring key deliverables for growth



Financial Assurance



- High revenue visibility with strong and stable profitability of existing portfolio
- AA family rating from CRISIL, India Ratings, and CARE Ratings
- High liquidity creates ample growth headroom

Fuel Assurance



- Domestic fuel requirements of existing portfolio tied up through long term contracts
- New PPA bids for 6,400 MW linking pre-assigned mines from State allocations
- Enhancement of fuel availability and cost control through commercial mining licenses at advantageous locations

Execution Assurance



- Advance ordering of 9,600 MW main equipment to book supplier capacity
- Pragmatic scope definitions to relieve supply and execution bottlenecks
- Package ordering model to avoid concentration risk, with more granular control and direct vendor assurances
- In-house project management through multi-disciplinary teams

Rapid progress in achieving strategic vision through capacity augmentation and enhancing fuel security

3

APL: Strategic Advantages



APL: Project Management & Assurance Group (PMAG) – End to End project integration

Bidding, Site Scouting

Project Development & Basic Engineering

Execution

Operations



Concept

Integrated Project Management

Commissioning

Strength: Team of 90 professionals having hands-on experience of 2,000+ man-years of complete project management cycle of small, medium & large projects



Strong Project Controls



Collaborating & Convergence



Effective Project Delivery

One of India's largest single location thermal power plants

First super-critical power plant: Mundra, Gujarat

Cumulative Capacity: 4,620 MW (330 MW x 4 units + 660 MW * 5 units)

- Best in class project execution
 - Synchronization of first supercritical generating unit within 36 months from inception
 - Plant spread over an optimized layout of 734 acres
 - o Industry benchmark in commissioning i.e. 3 units in single financial year, balance units in the next year
- World class logistics management
 - High-speed conveyor belt conveys the coal from Mundra port to plant 8 km away @ 6,000 tonnes /
 - Sea Water utilised for water requirement of plant





Landmark feat in project execution & transnational supply

India's first transnational project: Godda, Jharkhand

Ultra-supercritical plants of 1,600 MW (800 x 2) commissioned in April & June 2023

- Transnational plant to supply electricity from Jharkhand to Bangladesh
- Secure revenue and profitability streams
 - 25-year PPA of 1,496 MW (net) with Bangladesh Power Devt Board
 - Connected to Bangladesh Grid with a 400kV dedicated transmission line
 - Efficient recovery of fixed & variable costs under USD-denominated tariff
- Commissioned in just 3.5 years from financial closure despite pandemic lockdown challenges in India. China. and Bangladesh







APL: Operational excellence through Energy Network Operation Center (ENOC)


ENOC

Centralized Management

Real Time Data
Availability

Business Intelligence

- Remote monitoring, diagnosis, and troubleshooting
- Centralized power scheduling for optimum capacity utilisation
- Real time data access, enabling smooth and agile decision-making
- Leveraging analytics to ensure high availability and enhance operational performance



Ensuring high plant availability (>90% since last 6 years)

Enabling high dispatch capability

Full recovery of fixed capacity charges under PPAs

(Two-part tariff model with Availability-based capacity charge)

Maximizing certainty of Revenue and EBITDA

APL: Fuel management & logistics - Key competitive advantage



Fuel management is key to revenue stability



Only IPP in India with in-house, mine-to-plant logistics capability



02

Handling approx. 60 MMTPA coal, 13 MMTPA Fly Ash



(03)

Constant attention to multiple agencies and touch points



04

More than 14,500 Rake Equivalents of fuel handled annually



05

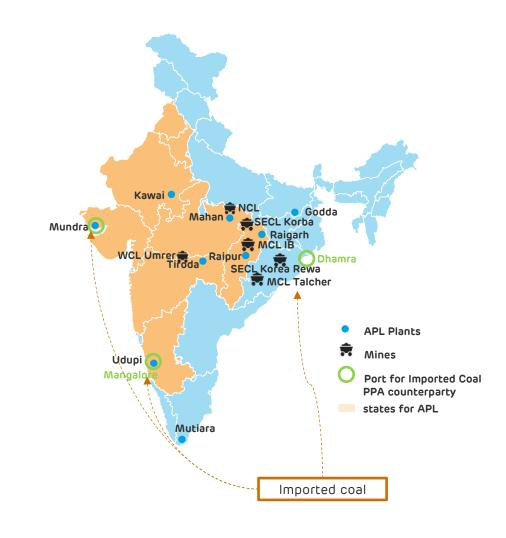
Daily management of around 25 domestic coal rakes loading, with around 50 rakes in circulation



06

Investment in material handling infrastructure for quick turnaround

Plant and Mine Locations



APL: Excellent revenue visibility, fuel security, and EBITDA stability



Contracted capacity

 Substantial capacity tied up in LT / MT contracts with financially sound counterparties

Competitive merit order position

82%

85%

 Two-part, Availability Based Tariff structure offers EBITDA stability

Near-pithead merchant capacity

- Domestic coal-based merchant capacity located near-pithead providing logistics cost advantage
- Enhanced competitiveness with low debt overhang
- Maximizing utilization of market opportunity



Fuel supply security

- Extensive domestic fuel tie ups under long- and medium-term contracts for domestic coal-based capacities
- No fuel risk for capacity under domestic coal-based PPAs
- Emerging opportunities in alternate sourcing from commercial mines

Energy cost recovery under PPAs

- EBITDA protection through efficient fuel cost recovery Fuel cost pass-through under assured ROE and Index-linked PPAs
- Inbuilt escalation clauses and regulatory mechanisms for alternate coal cost recovery



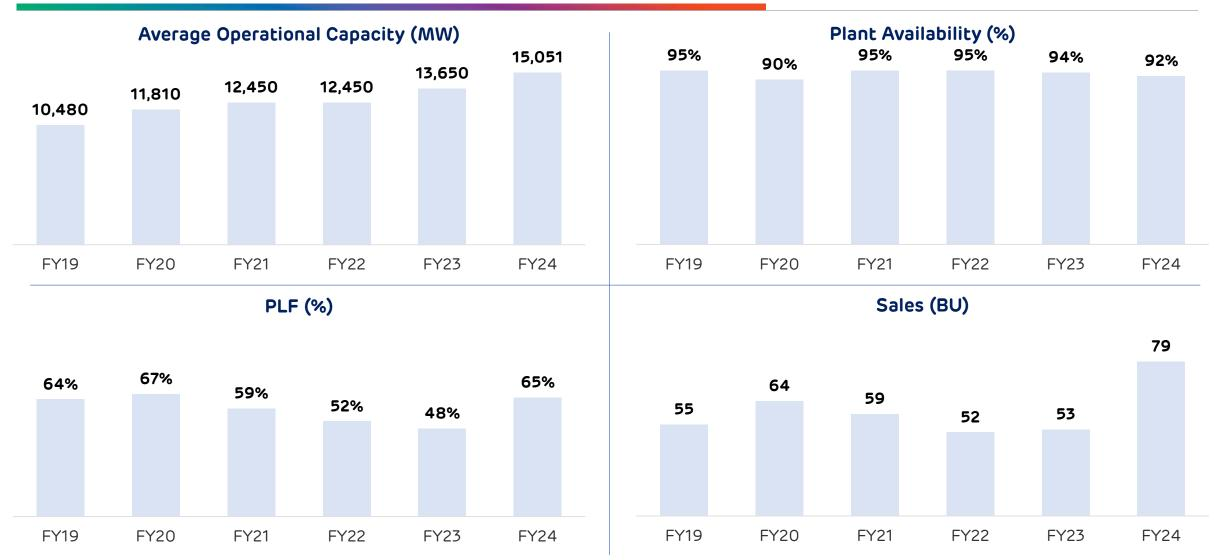
Strong platform with stable and secure profitability

4

APL: Performance Highlights







Optimum availability maintained to ensure despatch capability of steadily growing capacity





26,405

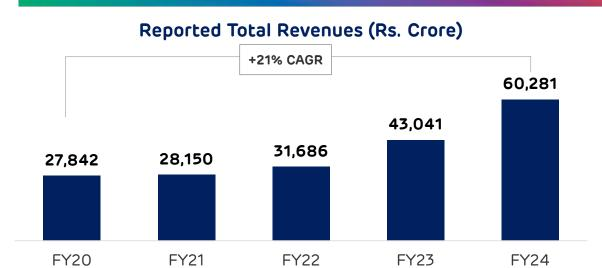
0.9

FY24

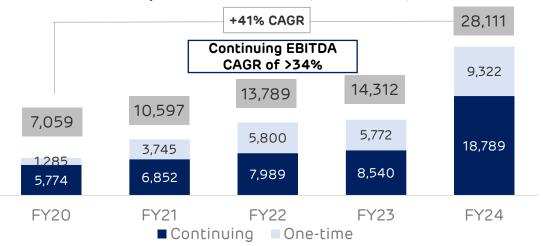
24,348

1.7

FY23



Reported EBITDA (Rs. Crore)



Credit Profile					
Listed Entities	Rating Agency	INR Ratings			
APL	CARE	AA/Stable			
APL CRISIL / India Ratings		AA-/Stable			
MEL	India Ratings	AA-/Stable			
APJL	India Ratings	BBB/Stable			
Significant deleveraging of the portfolio					
Net Senior Debt to EBITDA (x) ¹					
35,999 38,0	91 37,023 30,971				

Reported PAT (Rs. Crore)

2.3

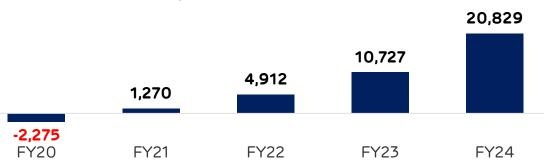
FY22

3.5

FY21

FY19

FY20



APL: Leverage Profile



Senior Term Debt / Equity Ratio (times)



Financial Year Ended	31 st March 2020	31 st March 2024	30 th June 2024
Total Debt	55,199	34,457	34,938
Senior Term Debt	34,475	27,875	27,652
Total Equity*	6,480	43,145	45,428

9 Notches improvement in credit rating since 2018

- Significant reduction in senior debt through prepayment as well as regular repayments despite acquisitions and organic expansion.
- Improvement in operating profits as well as post-tax profits has resulted in revitalisation of financial position, including a stronger Net Worth.
- Improved debt coverage and reduced leverage had resulted in improvement in credit rating to AA in 2024 from BB in 2018.

²⁰

APL: Business Updates



Inorganic capacity growth

CEPL (MPGL)

1200 MW

2 X 600 MW Operational

Acquisition completed on 31st August 2024

- CEPL simultaneously amalgamated with Moxie Power Generation Ltd. (MPGL), a special purpose vehicle of the Consortium in which APL has a 49% stake
- Its power plant at Mutiara in Thoothukudi District, Tamil Nadu has an operational 558 MW Sec. 63* PPA with Tamil Nadu DISCOM
- Acquisition cost under the Resolution Plan is Rs. 3,336 Crore

LAPL

600+1320 MW

2 X 300 MW Operational

- Approval of NCLT for APL's Resolution Plan for Lanco Amarkantak Power Ltd. (LAPL) received on 22nd August 2024. Acquisition process to be completed in 60 days.
- LAPL's operational capacity of 600 MW at Korba, Chhattisgarh supplies power to Haryana and Madhya Pradesh DISCOMs under Sec. 62 power selling arrangements with Power Trading Corporation Ltd.
- It also has 2.78 MTPA of long term fuel supply agreement with South Eastern Coal Fields Ltd. for the operational capacity
- Acquisition cost under the Resolution Plan is Rs. 4,101 Crore

Credit ratings

AA; Stable / A1+

CARE Ratings

Newly assigned

- Continuous improvement in ratings following strong financial performance, reduction in existing debt, and consequent strong liquidity and credit indicators
- Rating applies to Rs. 31,000 Crore bank facilities of APL

Rapid progress in achieving capacity growth targets and maintaining a strong credit profile

5

APL: ESG Practice

APL: ESG Highlights



Material Topic

Targets

Key ESG Initiatives/Achievements

UN SDGs





























Climate Change Adaptation and Mitigation



Reduction in GHG emission intensity to **0.84** tCO2e/MWh by FY 25

Single-use-Plastic-Free (SuPF)

Certified Company for

100% of operating

locations by FY 25

Water Intensity is 2.35 m3/MWh for FY 24 which is 33% lower than Statuary

APL achieved ash utilization of 89% for FY 24.

Water Management

Waste Management

Climate Change Adaptation and mitigation

Average Emission intensity - 0.85 tCO2e/MWh.

limit for Hinterland plants (3.50 m3/MWh).

• 07 out of 09 APL operating locations certified with SUP Free certification, APJL & MEL SuPF target for FY 25.

Health, Safety and Well-being

- All Plants and Offices assessed on working conditions and health and safety
- Zero health and safety related injuries

ESG Rating Highlights

- APL maintained B Score For Fulfilling Climate Change and Water Security Commitments from CDP for 2024.
- APL's score of 48 in Corporate Sustainability Assessment (CSA) by S&P Global, is above the world electric utility average score of 34.
- APL's score 88% in CSR HUB ESG Rating Jan'24 is better than the global industry average.
- Scored 3.5/5.0 in FTSE ESG rating better than world utilities average score of 2.7/5.0.
- APL is a constituent company in the FTSE4Good Index Series.

Waste Management



Health and Safety



Zero health & safety related injuries

APL: Board of Directors and Management overview



	100% IDs	Chaired By IDs	Chaired By NID
Statutory Committees			
- Audit	$\overline{\checkmark}$		
- Nomination & Remunerations	\checkmark		
- Stakeholder Relationship		$\overline{\checkmark}$	
- Corporate Social Responsibility		\checkmark	
- Risk Management		$\overline{\checkmark}$	
Non-statutory Committees			
- IT & Data Security		\checkmark	
- Corporate Responsibility	$\overline{\checkmark}$		
- Mergers and Acquisition		$\overline{\checkmark}$	
- Legal, Regulatory & Tax		\checkmark	
- Reputation Risk			$\overline{\checkmark}$
- Commodity Price Risk		\checkmark	

40% Comprised of only Independent Directors 100% of Statutory Committees Chaired by Independent Directors Additional Business specific committees 17%

Fully comprised of

83%

Chaired by

Independent Directors

Independent Directors

Board of Directors

Independent Directors



Chandra lyengar 🐼

50+ Yrs of Experience Skill & Expertise

- Regulatory matters
- Policy framework



Sushil Kumar Roongta 📀

35+ Yrs of Experience Skill & Expertise

 Business leadership Industry expert

Sangeeta Singh 🙆



- Taxation
- Strategy Formulation

Pathway to strengthen Corporate Governance

- Tenure of IDs upto 3 years for max. 2 terms
- Management Ownership CEO and member of executive committees to have share ownership
- Related Party Transactions Independent 3rd party review & certification
- Training & Education Min. 4 sessions in a year for education of IDs

Non-Independent Directors



Gautam Adani

Chairman

Skill & Expertise

- Entrepreneurial Vison
- Business Leadership



Rajesh Adani

Director

Skill & Expertise

- Business relationship
- Execution



Anil Sardana Managing Director

40+ Yrs of Experience

- Skill & Expertise Industry veteran
- Strategic leadership
- Transition & Development



APL: Investment Case





Secure Business Model

- 82% of capacity contracted under LT / MT PPAs, of which 91% has assured fuel cost recovery
- 85% of domestic fuel requirements secured under LT / MT contracts

Regulatory Stability

- Full resolution of all regulatory matters pertaining to domestic coal shortfall with Hon'ble Supreme Court's orders dated 20th April 2023
- Recovery of alternate fuel costs under change-in-law clauses of PPAs

Sectoral Growth Potential

- 16.45 GW of operating assets, 3.52 GW of locked-in projects, and 10.70 GW of further growth pipeline, targeting capacity of 30.67 GW by FY 31.
- Growing peak power demand accentuating need for dispatchable capacity best served by thermal power
- Easing of fuel availability constraints enables greater capacity expansion

Poised for Success

- Excellence in power plant operations and fuel & logistics management (AIMSL / ENOC)
- Majority of capacity growth is brownfield
- Demonstrated capability to turnaround stressed acquisitions rapidly (Example GMR and Essar Mahan)

Strong Liquidity backing

- Sector leading debt servicing capability (Credit Rating AA) with abundant headroom for growth
- Backed by strong sponsor, India's largest infrastructure and real asset platform

adani

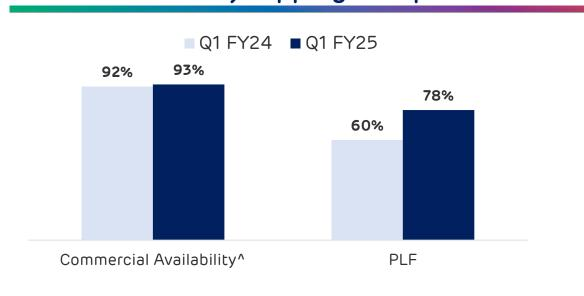
Thank You

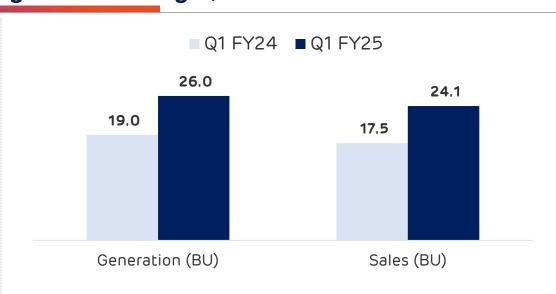


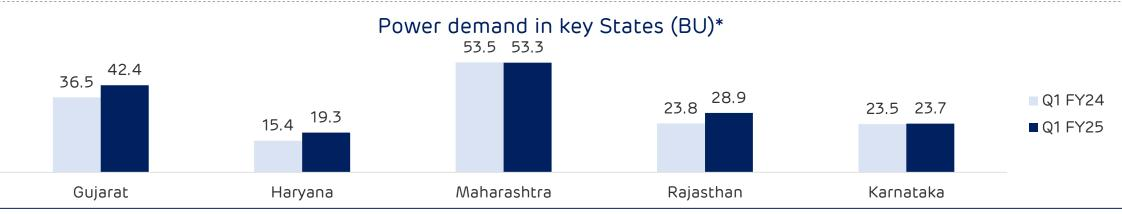
Appendix



APL: Successfully tapping into power demand growth during Q1 FY 2024-25







- Maintaining high availability through leveraging of cutting-edge technologies, digitalization, and analytics to drive Reliability Centered Maintenance, ensuring full capacity charge recovery, and capturing opportunities from power demand growth.
- Power demand growth in key PPA states and across India reflected in strong volume growth.





Snapshot of Profit & Loss Account

INR Crores

Summary Income Statement	Q1 FY25	Q1 FY24	+/-
Effective Capacity (MW)	15,250	14,468	
Continuing Operating Revenue	14,717	11,370	29%
Continuing Other Income	335	242	38%
Total Continuing Revenue	15,052	11,612	30%
Fuel cost [^]	7,909	6,786	17%
Other Operating expenses	852	706	21%
Continuing EBITDA (Adjusted for one-time income)	6,290	4,121	53%
Reported EBITDA	6,713	10,618	-37%
Depreciation	996	935	7%
Finance cost	811	883	-8%
Continuing Profit Before Tax	4,483	2,303	95%
One-time income (Net)	422	6,497	-94%
Profit Before Tax	4,906	8,800	-44%
Profit After Tax	3,913	8,759	-55%

- Continuing revenue growth driven by higher power demand and dispatch capability maximization.
- Import coal linked tariffs tempered by lower fuel prices while merchant tariffs high but stable.
- Continuing EBITDA growth due to higher contribution on account of lower fuel cost and positive operating leverage.
- Control on Finance Cost through debt reduction, pragmatic capital management, and improved credit rating.
- Lower one-time income recognition after almost full resolution of regulatory matters.